Reproducible Worksheets and Handouts

for this Rose Publishing PowerPoint® Presentation (see next page)



Many Bible Topics on PowerPoint

Rose Publishing has dozens of Bible PowerPoints that help make Bible and Christian topics easier to understand. These PowerPoints contain maps, time lines, illustrations, charts, drawings, and other graphics to make teaching more enjoyable. Save hours of time, and make learning more fun and easy.

Click here or visit the URL below to see the best-selling Rose PowerPoints®:

http://www.rose-publishing.com/ click on "PowerPoints" on the left side

Rights and Permissions

The individual purchaser may use these PowerPoint slides and worksheets for his/her sermon, Bible study, small group, or classroom use. Not to be used for by other teachers in the school, college, or university. Slides may be placed into the purchaser's own material as long as the copyright notice and logo are evident and is used only in face-to-face teaching situations. There is an additional fee for placement on the Internet or emailing (see below for more information).


Academic, Internet, or E-Mail Use

If you wish to include one or more Rose PowerPoint slides and worksheets in a coursepack, distribute via email, e-learning environments, distance learning, e-reserves, or Internet use, there is an additional fee. Please go to rose-publishing.com and click on "News & Info." Scroll down to "Copyrights and Permissions" or click on

<u>http://www.rose-publishing.com/client/client_pages/permissions.cfm</u> to request permission for use of individual slides.

PowerPoint® is a trademark of the Microsoft Corporation.

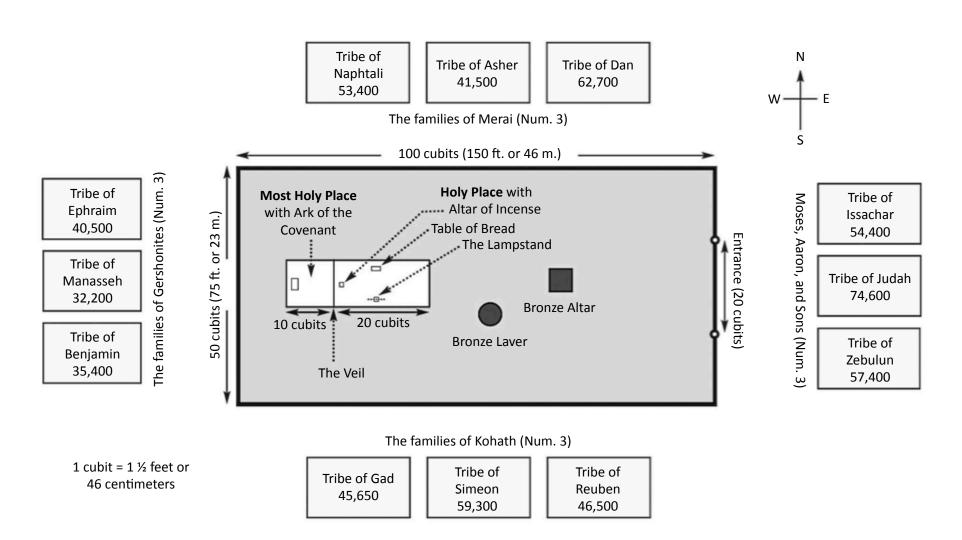
Tabernacle Cutaway



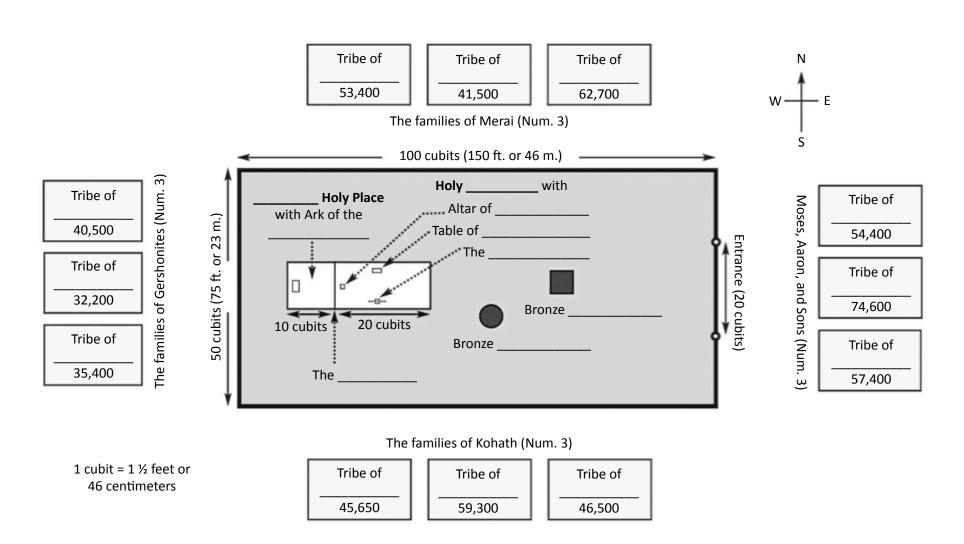


©2013 Bristol Works, Inc. Rose Publishing, Inc. 4733 Torrance Blvd., #259 Torrance, CA 90503 U.S.A. www.rose-publishing.com This page may be reproduced for classroom use only, not for resale.

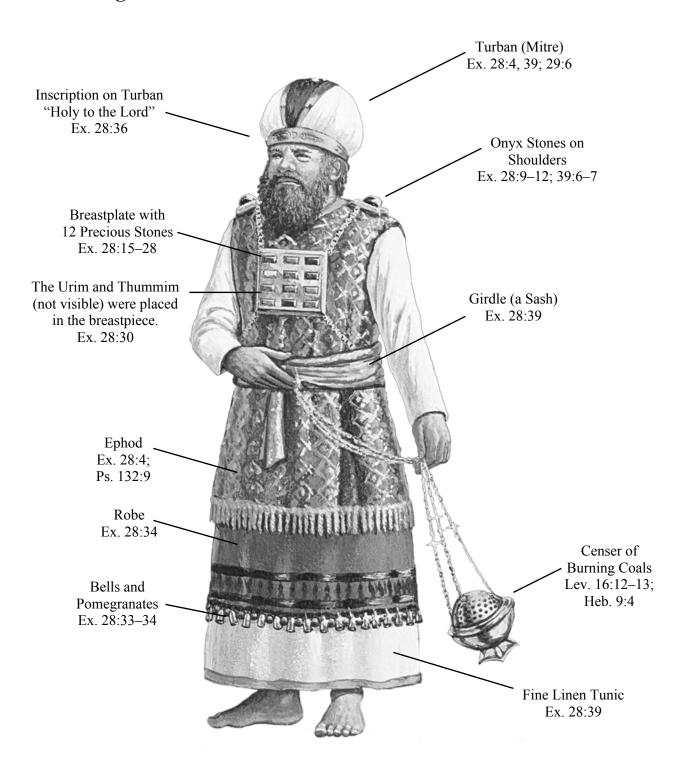
Tabernacle Overview



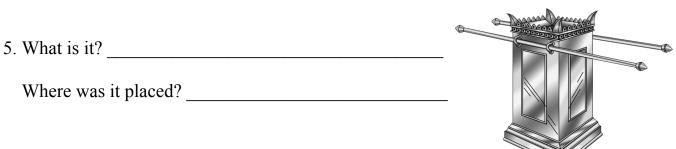
Tabernacle Overview



The High Priest



Items of the Tabernacle	
1. What is it?	
Where was it placed?	
2. What is it?	
Where was it placed?	Se a co no o o
3. What is it?	
Where was it placed?	
4. What is it?	
Where was it placed?	



Items of the Tabernacle (continued)	GOSHGAGE GOOGHAGE GOCGCCCCC
6. What is it? Where was it placed?	
7. What is it? Where was it placed?	
8. What is it? Where was it placed?	D
9. What are these three things?	
Where were they placed?	

Worksheet Answers

- 1. Bronze Altar / Altar of Burnt Offering In the courtyard on the east side
- 2. Bronze laver Between the bronze altar and the entrance to the tent
- 3. Lampstand / Candlestick In the Holy Place
- 4. Table of the Bread of Presence / Table of Showbread In the Holy Place
- 5. Altar of Incense In the Holy Place in front of the veil
- 6. The veil It separated the Holy Place from the Most Holy Place (Holy of Holies)
- 7. Ark of the Covenant / Ark of the Testimony In the Most Holy Place (Holy of Holies)
- 8. The Mercy Seat On top of the ark of the covenant
- 9. Golden jar (urn) of manna, Aaron's rod (staff) that budded, stone tablets with the Ten Commandments In the ark of the covenant